

# UNIVERSITY OF CAMBRIDGE INTERNATIONAL EXAMINATIONS International General Certificate of Secondary Education

CANDIDATE NAME			
CENTRE NUMBER		CANDIDATE NUMBER	
MATHEMATICS			0580/31
Paper 3 (Core)			May/June 2013
			2 hours
Candidates answe	r on the Question Paper.		
Additional Material	s: Electronic calculator Tracing paper (optional)	Geometrical instruments	

#### **READ THESE INSTRUCTIONS FIRST**

Write your Centre number, candidate number and name on all the work you hand in.

Write in dark blue or black pen.

You may use a pencil for any diagrams or graphs.

Do not use staples, paper clips, highlighters, glue or correction fluid.

DO NOT WRITE IN ANY BARCODES.

#### Answer all questions.

If working is needed for any question it must be shown below that question.

Electronic calculators should be used.

If the degree of accuracy is not specified in the question, and if the answer is not exact, give the answer to three significant figures. Give answers in degrees to one decimal place.

For  $\pi$ , use either your calculator value or 3.142.

At the end of the examination, fasten all your work securely together.

The number of marks is given in brackets [ ] at the end of each question or part question.

The total of the marks for this paper is 104.

This document consists of 20 printed pages.



[Turn over

			·	2	
1	(a)	On	a map, the height of Hillibar Station is 1047	7 m and the height of Sular Junction is 297 m.	For Examiner's Use
		(i)	Calculate the difference in these heights.		Ose
				Answer(a)(i) m [1]	
		(ii)	The temperature falls by 1°C for every 100 One day the temperature in Sular Junction		
			Work out the temperature at Hillibar Station	on.	
				<i>Answer(a)</i> (ii)°C [1]	
		(iii)	Write 297 correct to the nearest ten.		
				A ( )(''')	
		( <b>:</b> **)	Write 1047 connect to the propert hundred	Answer(a)(iii)[1]	
		(iv)	Write 1047 correct to the nearest hundred.		
				<i>Answer(a)</i> (iv)[1]	
	(b)	(i)	Kim arrives at Hillibar Station at 1235. The taxi to her hotel takes 27 minutes.		
			Work out the time Kim arrives at her hotel	1.	
				Answer(b)(i)[1]	
		(ii)	Henry takes 17 minutes to walk from his he have there by 10 43.	nome to Sular Junction.	
			Work out the latest time he can leave hom	e.	

Answer(b)(ii) ......[1]

(c) Here is part of a train timetable. Each journey from Sular Junction to Hillibar Station takes the same time.

(ii) The distance between Sular Junction and Hillibar Station is 64km.

For Examiner's Use

[2]

Sular Junction	departs	1059	1232	1448
Hillibar Station	arrives	1235	1408	

(i)	Complete the timetable.			

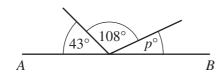
Calculate the average speed, in kilometres per hour, of a train between these two stations.

Answer(c)(ii)		km/h	[2]
---------------	--	------	-----

(iii) Joel arrives at Sular Junction at 1148.

At what time is the next train to Hillibar Station due to depart?

Answer(c)(iii) ......[1]

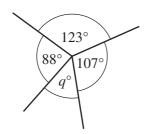


AB is a straight line.

Find the value of p.

 $Answer(a) p = \dots [1]$ 

**(b)** 



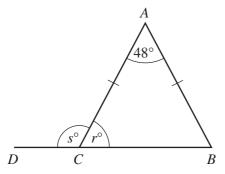
NOT TO SCALE

NOT TO

**SCALE** 

Find the value of q.

**(c)** 



NOT TO SCALE

DCB is a straight line and AB = AC.

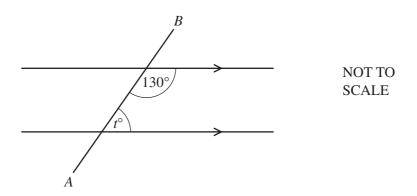
Find the values of r and s.

 $Answer(c) r = \dots$ 

$$s = \dots [2]$$

**(d)** 

For Examiner's Use

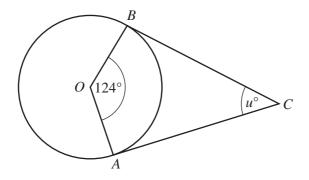


The straight line AB crosses two parallel lines.

Find the value of *t*.



(e)



NOT TO SCALE

A and B lie on a circle, centre O. AC and BC are tangents to the circle.

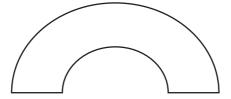
Find the value of u.

$$Answer(e) u = \dots [2]$$

3 (a) On each of the following shapes draw any lines of symmetry.

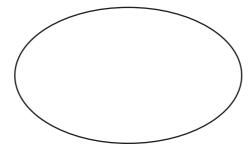
For Examiner's Use

(i)




[1]

(ii)



[2]

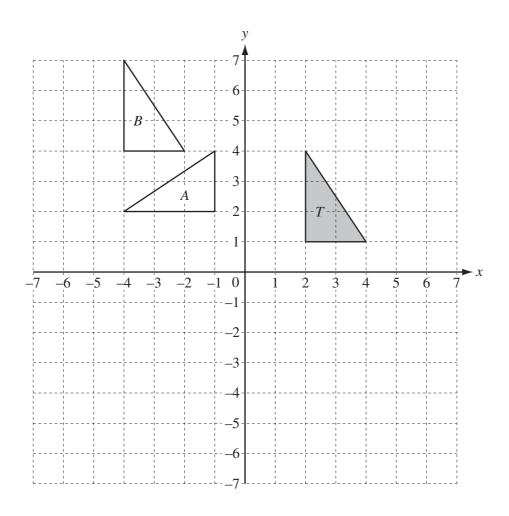
(b) Complete this shape by shading **one** square so that it has rotational symmetry of order 2.



[1]

**(c)** 





On the grid, draw the image of triangle T after a

(i) reflection in the line 
$$x = 4$$
, [2]

(ii) translation by the vector 
$$\begin{pmatrix} -5 \\ -4 \end{pmatrix}$$
, [2]

- (d) Describe fully the **single** transformation that maps
  - (i) triangle T onto triangle A,

$$Answer(d)(i) \qquad [3]$$

(ii) triangle T onto triangle B.

4 The table shows a summary of the types of employment for 90 people.

Employment	Frequency	Pie chart sector angle
Retail	18	72°
Leisure industry	12	48°
Public service	35	
Other	25	

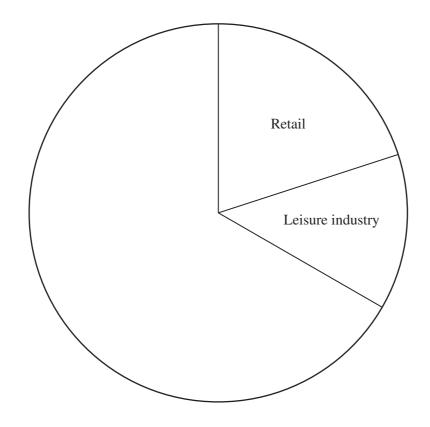
(a) (i) Complete the table.

[2]

For

Examiner's Use

(ii) Complete the pie chart and label the sectors.



[2]

(b)	Her	e are the	ages o	of the p	people	worki	ng in i	the lei	isure in	dustry	•					
		16	17	19	23	23	24	27	31	33	40	45	56			
	(i)	Work o	ut the	range.												
								_	Answer	<i>(b)</i> (i)				yea	urs [1	]
	(ii)	Calcula	te the	mean.										·		
													•••••	yea	urs [2	!]
(	(iii)	Sabrina She cho						orkin	g in the	leisur	e indu	stry.				
		Write d	own tl	ne prob	abilit	y that t	the per	rson c	hosen i	s unde	er 30 y	ears ol	d.			
								A	nswer(	<i>b)</i> (iii)					[1	.] -

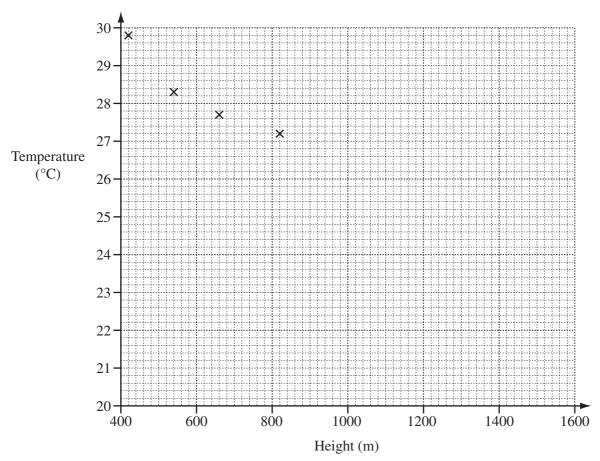
5 The table shows the height, in metres, above sea-level and the temperature, in °C, at midday for some places on a mountain.

For Examiner's Use

Height above sea-level (m)	420	540	660	820	960	1100	1240	1580
Temperature (°C)	29.8	28.3	27.7	27.2	25.4	25.0	24.2	21.0

(a) Complete the scatter diagram for these results.

The first four points have been plotted for you.



[2]

**(b)** What type of correlation does this scatter diagram show?

*Answer(b)* ...... [1]

(c) On the grid, draw the line of best fit.

[1]

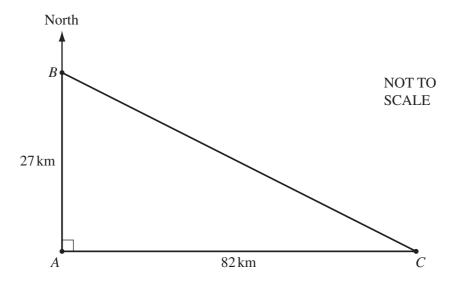
(d) Use your line of best fit to estimate the temperature at a height of 1400 m.

*Answer(d)* ..... °C [1]

•	(a)	(1)	Write down all the factors of 22.		
		(ii)	Write down a multiple of 13 between 30 an	Answer(a)(i)d 50.	[2]
	(b)	(i)	1 2 6 9 15 Write down all the prime numbers in this li	Answer(a)(ii)	[1]
		(ii)	Write down a cube number from this list.	Answer(b)(i)	[2]
	(c)	(i)	Write 0.0035 in standard form.	Answer(b)(ii)	[1]
		(ii)	Calculate $(6.3 \times 10^6) \div (1.5 \times 10^2)$ . Write your answer in standard form.	Answer(c)(i)	[1]
				Answer(c)(ii)	[2]

7





The diagram shows the positions of three towns *A*, *B* and *C*. *B* is 27 km north of *A* and the distance between *A* and *C* is 82 km.

(a) Calculate BC.

$$Answer(a) BC = \dots km [2]$$

**(b)** Write down the **three figure** bearing of *C* from *A*.

(c) (i) Use trigonometry to calculate angle ABC.

$$Answer(c)(i)$$
 Angle  $ABC = \dots [2]$ 

(ii) Work out the bearing of C from B.

(d) (i)	Calculate the area of triangle <i>ABC</i> .
	Answer(d)(i)
(ii)	The land forming the triangle ABC is valued at \$8400 for each square kilometre.
	Calculate the value of this land.
	<i>Answer(d)</i> (ii) \$ [1]
	Answer(a)(11) \$ [1]

For

Examiner's Use

Ben	and Ruth own a company.	
(a)	The company's profits of \$43 680 are shared in the ratio $Ben:Ruth = 2:5$ .	
	Calculate Ruth's share of the profits.	
	Answer(a) \$	[2]
(b)	Ruth invests \$15 000 at a rate of 4% per year simple interest.	
, ,	Calculate how much her investment is worth at the end of 3 years.	
		507
( )	Answer(b) \$	[3]
(c)	The company employs 450 people.  14% of these people work in sales.	
	Calculate the number of people who work in sales.	
	Answer(c)	[2]

© UCLES 2013 0580/31/M/J/13

8

(d)	Every year Ben travels 32 000 km on business
	(i)

### Car-rent

Cost(\$) = 600 + 0.35d

where d is the distance travelled in kilometres

Calculate the cost of hiring a car from Car-rent to travel 32 000 km.

*Answer*(*d*)(i) \$ ..... [2]

(ii)

## Drive-easy

Cost = \$100 plus \$4 for every 10 km travelled

Calculate the cost of hiring a car from Drive-easy to travel 32 000 km.

*Answer(d)*(ii) \$ ...... [2]

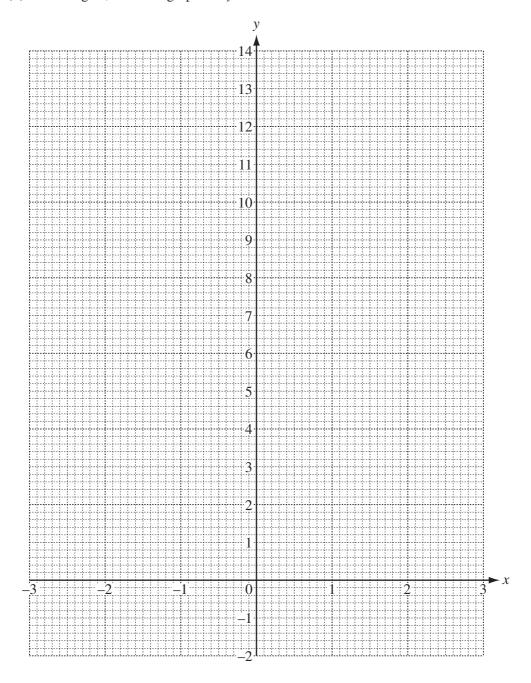
**9** (a) (i) Complete the table of values for  $y = x^2 + x$ .

X	-3	-2	-1	0	1	2	3
у	6		0	0		6	

For Examiner's Use

[2]

(ii) On the grid, draw the graph of  $y = x^2 + x$  for  $-3 \le x \le 3$ .



[4]

(iii) On the grid, draw the line y = 10.

[1]

(iv) Use both your graphs to solve  $x^2 + x = 10$  for  $-3 \le x \le 3$ .

<b>(b)</b>	Another line, L, has the equation $y = \frac{2}{3}x - 5$ .	For Examiner's
		Use

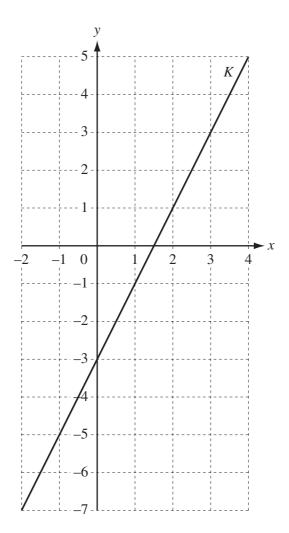
(i) Write down the gradient of L.

Answer(h)(i)	 [1]	
	 LTJ	

(ii) Write down the equation of a straight line that is parallel to L.

*Answer(b)*(ii) ......[1]

(c)



Write the equation of the line, K, in the form y = mx + c.

 $Answer(c) y = \dots [3]$ 

<b>10</b>	(a)	In 2001 Arnold was x years old.			
		Ken is 34 years younger than Arnold			

(i) Complete the table, in terms of x, for Arnold's and Ken's ages.

	2001	2013
Arnold's age	x	
Ken's age		

[3]

(ii) In 2013 Arnold is three times as old as Ken.

Write down an equation in x and solve it.

$$Answer(a)(ii) x = \dots [4]$$

$$3x + 2y = 18$$
$$2x - y = 19$$

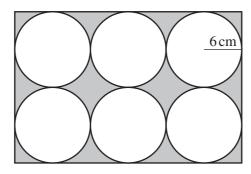
$$Answer(b) x = \dots$$

Question 11 is printed on the next page.

11	(a)	Calculate	the area	of a	circle	of radius	6cm
11	(a)	Calculate	uie area	or a	CITCLE	or radius	o cm.

Answer(a)	 $cm^2$	[2]
AHAWEHUL	 CHI	

**(b)** 



NOT TO SCALE

Each circle in this rectangle has a radius of 6 cm. The circles fit exactly in the rectangle.

Calculate the shaded area.

Answer(b) ...... cm<sup>2</sup> [4]

Permission to reproduce items where third-party owned material protected by copyright is included has been sought and cleared where possible. Every reasonable effort has been made by the publisher (UCLES) to trace copyright holders, but if any items requiring clearance have unwittingly been included the publisher will be pleased to make amends at the earliest possible opportunity.

University of Cambridge International Examinations is part of the Cambridge Assessment Group. Cambridge Assessment is the brand name of University of Cambridge Local Examinations Syndicate (UCLES), which is itself a department of the University of Cambridge.